

sliding door systems







- Easy assembly and disassembly the doors with the easy assembly kit.
- Excellent Soft Close System
- Compact and light design
- Custom wheel material for silent function
- 80 kg carrying capacity
- High quality bearing wheels
- Suitable for different cover thicknesses with adjustable external and internal cover mechanism
- Suitable for cover thickness up from 18 mm up to 50 mm
- 20 mm inner top mechanism adjustment feature
- Locking item is used for stability
- Suitable hole sizes for mass production



Product is sold as a set.

- Soft-Close mechanism is included in set.
- Upper rail operates with double lower rail.

SMT 110 Lus Upper Guided Sliding Door System

Standard Set Includes

				Î.			Ĩ ≎	
		Adjustable Lower Wheel Mechanism	External Top Mechanism	Internal Top Mechanism	Soft-Close Mechanism	Safety Stopper	Brake Connection Elements	Easy Assembly Kit
ET CODE		PIECE	PIECE	PIECE	PIECE	PIECE	PIECE	PIECE
28009126	2 Door	4	2	2	4	4	8	4
28009127	3 Door - 2 Inner +1 Outer Door	6	2	4	4	6	8	6
28009128	3 Door - 2 Outer+1 Inner Door	6	4	2	4	6	8	6
28009129	4 Door- 2 Outer+2 Inner Door	8	4	4	4	8	8	8

Mechanisms		
DESCRIPTION	CODE	UNIT
SMT110 Plus Upper Guided Sliding Door System (2 Door)	128009126	1 Set
SMT110 Plus Upper Guided Sliding Door System (3 Door - 2 Inner +1 Outer Door)	128009127	1 Set
SMT110 Plus Upper Guided Sliding Door System (3 Door - 2 Outer+1 Inner Door)	128009128	1 Set
SMT110 Plus Upper Guided Sliding Door System (4 Door- 2 Outer+2 Inner Door)	128009129	1 Set

SMT 110 Plus Upper Guided Sliding Door System Aluminium Upper and Lower Rails



> 60/75/80 Kg Aluminium Single Female Lower Rail 1280184411250 - 1280184411300



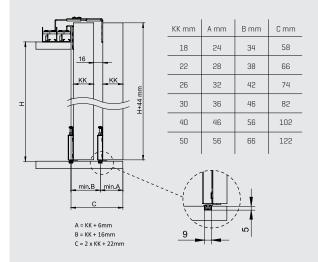
75 kg Alůminyum Single Female Lower Rail 128018471250 - 128018471300 SMT 11 Upper F 128018 128018

SMT 110/100 Plus Aluminium Upper Rail 1280185711250 1280185711300

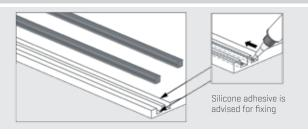
Aluminium Upper and Lower Rails

DESCRIPTION	CODE	LENGTH
SMT 110/100 Plus Aluminium Upper Rail	1280185711250	2500 mm
SMT 110/100 Plus Aluminium Upper Rail	1280185711300	3000 mm
60/75/80 kg Aluminium Single Female Lower Rail	1280184411250	2500 mm
60/75/80 kg Aluminium Single Female Lower Rail	1280184411300	3000 mm
75 kg Alüminyum Single Female Lower Rail	128018471250	2500 mm
75 kg Alüminyum Single Female Lower Rail	128018471300	3000 mm

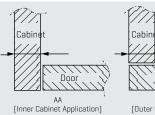
Space Requirement in Cabinet



Bottom Rail Assembly and Fixing



Application Features



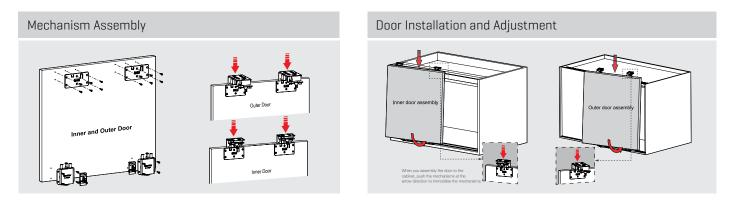
Connection Dimensions are given as "AA" application.

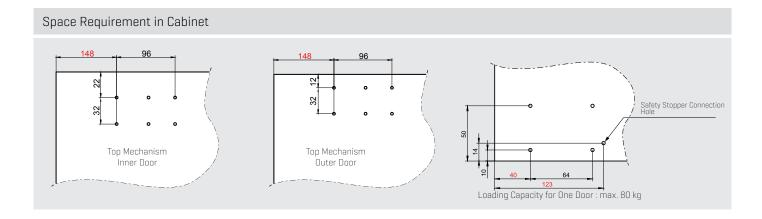
Please add "WT" thickness to dimensions for "BB" application

BB (Outer Cabinet Application)

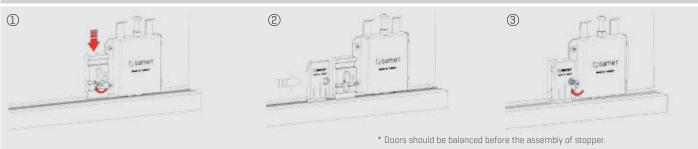
Door

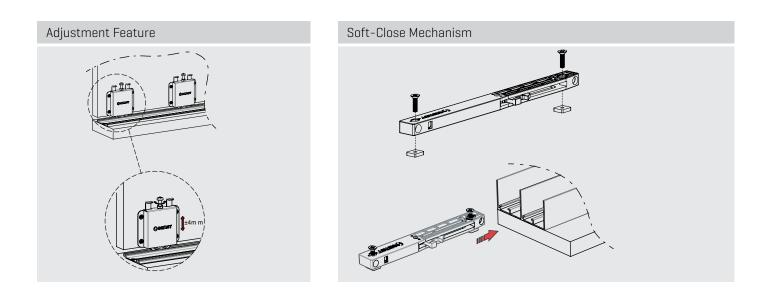






Space Requirement in Cabinet










Upper Guided Sliding Door System

- Easy assembly and disassembly opportunity
- Excellent Soft Close System
- Compact and light design
- Custom wheel material for silent function
- 80 kg carrying capacity
- High quality bearing wheels
- Suitable for different cover thicknesses with adjustable external and internal cover mechanism
- Suitable for cover thickness up from 18 mm up to 50 mm
- 20 mm inner top mechanism adjustment feature
- Locking item is used for stability
- Suitable hole sizes for mass production



Product is sold as a set.

- Soft-Close mechanism is included in set.
- Upper rail operates with double lower rail.

SMT 100[‡]LUS Upper Guided Sliding Door System

Standard Set Includes

			Í			Î İ
	Adjustable Lower Wheel Mechanism	External Top Mechanism	Internal Top Mechanism	Soft-Close Mechanism	Safety Stopper	Brake Connection Elements
SET CODE	PIECE	PIECE	PIECE	PIECE	PIECE	PIECE
128009116 2 Door	4	2	2	4	4	8
128009111 3 Door - 2 Inner +1 Outer Door	6	2	4	4	6	8
128009121 3 Door - 2 Outer+1 Inner Door	6	4	2	4	6	8
128009131 4 Door- 2 Outer+2 Inner Door	8	4	4	4	8	8
Mechanisms						

Hoonamorrio		
DESCRIPTION	CODE	UNIT
SMT100 Plus Upper Guided Sliding Door System (2 Door)	128009116	1 Set
SMT100 Plus Upper Guided Sliding Door System (3 Door - 2 Inner +1 Outer Door)	128009111	1 Set
SMT100 Plus Upper Guided Sliding Door System (3 Door - 2 Outer+1 Inner Door)	128009121	1 Set
SMT100 Plus Upper Guided Sliding Door System (4 Door- 2 Outer+2 Inner Door)	128009131	1Set
	TEODOJIJI	TOEL

SMT 100 Plus Upper Guided Sliding Door System Aluminium Upper and Lower Rails



60/75/80 Kg Aluminium Single Female Lower Rail 1280184411250 - 1280184411300



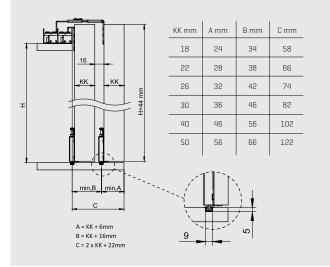
75 kg Alüminyum Single Female Lower Rail

SMT 110/100 Plus Aluminium Upper Rail 1280185711250 1280185711300

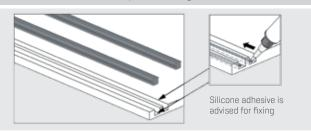
Aluminium Upper and Lower Rails

DESCRIPTION	CODE	LENGTH
SMT 110/100 Plus Aluminium Upper Rail	1280185711250	2500 mm
SMT 110/100 Plus Aluminium Upper Rail	1280185711300	3000 mm
60/75/80 kg Aluminium Single Female Lower Rail	1280184411250	2500 mm
60/75/80 kg Aluminium Single Female Lower Rail	1280184411300	3000 mm
75 kg Alüminyum Single Female Lower Rail	128018471250	2500 mm
75 kg Alüminyum Single Female Lower Rail	128018471300	3000 mm

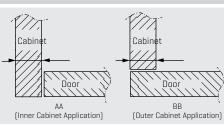
Space Requirement in Cabinet



Bottom Rail Assembly and Fixing



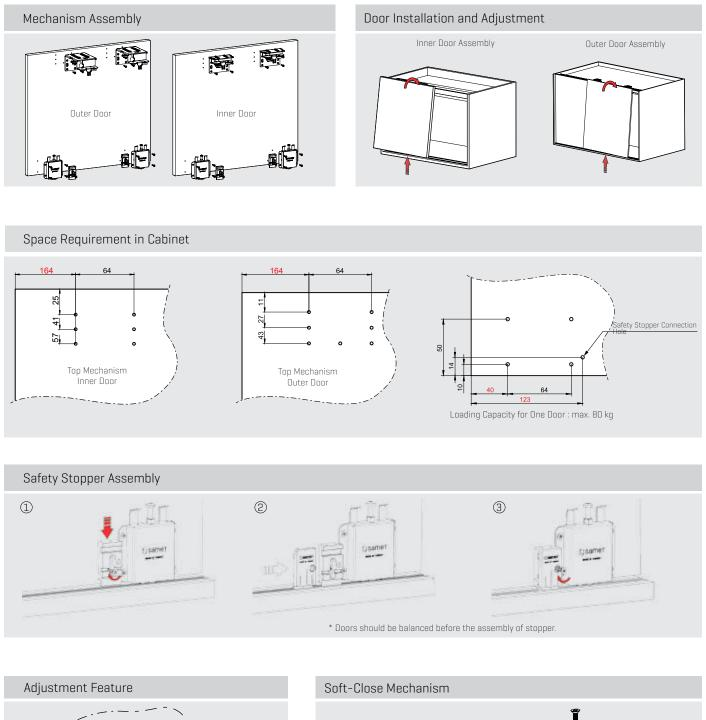
Application Features

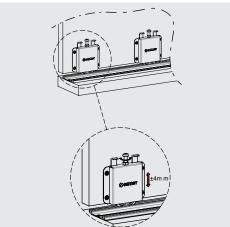


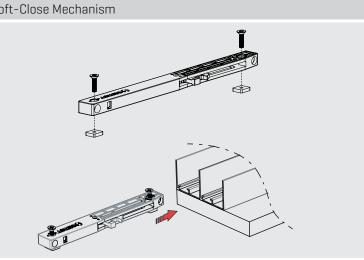
Connection Dimensions are given as "AA" application.

Please add "WT" thickness to dimensions for "BB" application












Upper Guided Sliding Door System

- Easy assembly and disassembly opportunity
- Small and elegant brake design
- Compact and light design
- Custom wheel material for silent function
- 80 kg carrying capacity
- High quality bearing wheels
- Suitable for different cover thicknesses with adjustable external and internal cover mechanism
- Suitable for cover thickness up from 18 mm up to 50 mm
- 20 mm inner top mechanism adjustment feature
- Locking item is used for stability
- Suitable hole sizes for mass production



Product is sold as a set.

- Soft-Close mechanism is included in set.
- Upper rail operates with double lower rail.



Upper Guided Sliding Door System

Standard Set Includes

Standard Set Includes					
Adjustable Lower Wheel Mechanism	External Top Mechanism	Internal Top Mechanism	Soft-Close Mechanism	Safety Stopper	Brake Connection Elements
PIECE	PIECE	PIECE	PIECE	PIECE	PIECE
4	2	2	4	4	8
6	2	4	4	6	8
6	4	2	4	6	8
8	4	4	4	8	8
Mechanisms					
DESCRIPTION					UNIT
SMT100 Upper Guided Sliding Door System (2 Door)				28009100	1 Set
SMT100 Upper Guided Sliding Door System (3 Door - 2 Inner +1 Outer Door)				8009102	1 Set
	Adjustable Lower Wheel Mechanism PIECE 4 6 6 8 8	Adjustable Lower Wheel Mechanism External Top Mechanism PIECE PIECE 4 2 6 2 6 4 8 4	Adjustable Lower Wheel Mechanism External Top Mechanism Internal Top Mechanism PIECE PIECE PIECE 4 2 2 6 2 4 6 4 2 8 4 4	Adjustable Lower Wheel MechanismExternal Top MechanismInternal Top MechanismSoft-Close MechanismPIECEPIECEPIECEPIECE4224624464248444xstem (2 Door)12	Adjustable Lower Wheel MechanismExternal Top MechanismInternal Top MechanismSoft-Close MechanismSafety StopperPIECEPIECEPIECEPIECEPIECEPIECE42244624466424684448External Top MechanismExternal Top MechanismCODE I28009100128009100

SMT100 Upper Guided Sliding Door System (4 Door- 2 Outer+2 Inner Door)	128009104	

SMT 100 Upper Guided Sliding Door System Aluminium Upper and Lower Rails

60/75/80 Kg Aluminium Single Female Lower Rail 1280184411250 - 1280184411300

SMT100 Upper Guided Sliding Door System (3 Door - 2 Outer+1 Inner Door)



75 kg Alüminyum Single Female Lower Rail 128018471250 - 128018471300

128009103

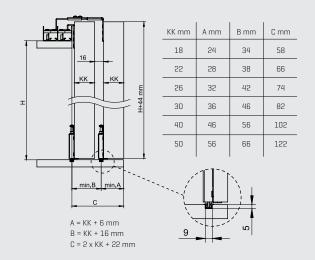
SMT 110/100 Plus Aluminium Upper Rail 1280185711250 1280185711300

1 Set 1 Set

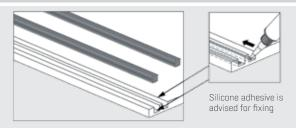
Aluminium Upper and Lower Rails

DESCRIPTION	CODE	LENGTH
SMT 110/100 Plus Aluminium Upper Rail	1280185711250	2500 mm
SMT 110/100 Plus Aluminium Upper Rail	1280185711300	3000 mm
60/75/80 kg Aluminium Single Female Lower Rail	1280184411250	2500 mm
60/75/80 kg Aluminium Single Female Lower Rail	1280184411300	3000 mm
75 kg Alůminyum Single Female Lower Rail	128018471250	2500 mm
75 kg Alüminyum Single Female Lower Rail	128018471300	3000 mm

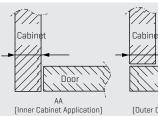
Space Requirement in Cabinet



Bottom Rail Assembly and Fixing



Application Features

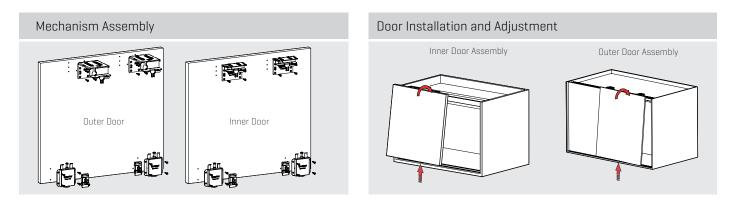


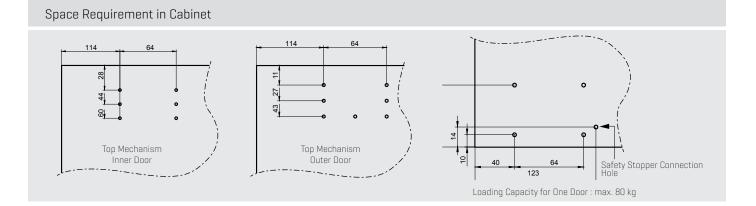
BB (Outer Cabinet Application)

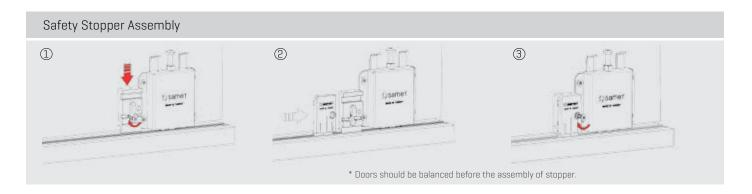
Connection Dimensions are given as "AA" application.

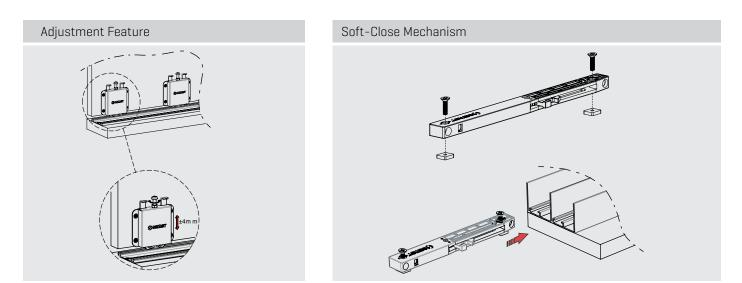
Please add "WT" thickness to dimensions for "BB" application

Upper Guided Sliding Door System









SMT 500 Upper Mounted Sliding Door System

- Easily assembly and disassembly opportunity
- Long life and silent function
- High quality bearing wheels
- 50 kg carrying capacity
- Adjustable and nonadjustable alternatives
- 7 mm adjustment
- Suitable for cover thickness up to 22 mm
- Left and right usage of soft close mechanisms



Packaging

Product inner door set and product outer door set sell seperately.

- 1 set inner and 1 set outer door mechanism for 1 cabinet.
- Soft-close mechanism is not include in set.
- There are 12 sets in 1 package.

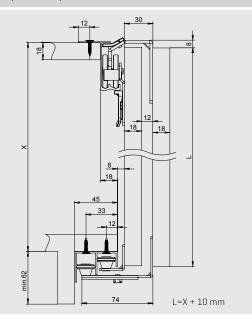


Upper Mounted Sliding Door System

Standard Set Includes		
Outer Door Mechanism	Inner Door Mechanism	
Outer Door Top Mechanism x2 Outer Door Bottom Mechanism x2	Inner Door Top Mechanism x1 Inner Door Top Mechanism x1	Inner Door Bottom x1 Mechanism x2
Aluminium Upper and Lower Rails	Optional	
SMT500 Upper Hanger Rail 1280185811250 - 1280185811300 1280185821250 - 1280		
Mechanisms		
DESCRIPTION	CODE	UNIT
SMT 500 Non-Adjustable Upper Mounted Rear Door Mechanism	12800952	Set
SMT 500 Upper Mounted Front Door Mechanism	12800953	Set
SMT 500 Soft-Close Mechanism	1280111	Set
Upper Rails		
DESCRIPTION	CODE	LENGTH
SMT500 Upper Hanger Rail	1280185811250	2500 mm
SMT500 Upper Hanger Rail	1280185811300	3000 mm
Lower Rails		
Lower Rails	COL	DE LENGTH

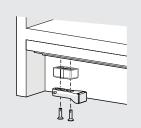
Space Requirement in Cabinet

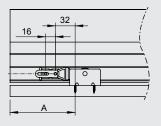
SMT500 Lower Rail



Bottom Stopper Assembly

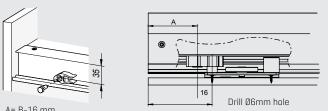
1280185821300





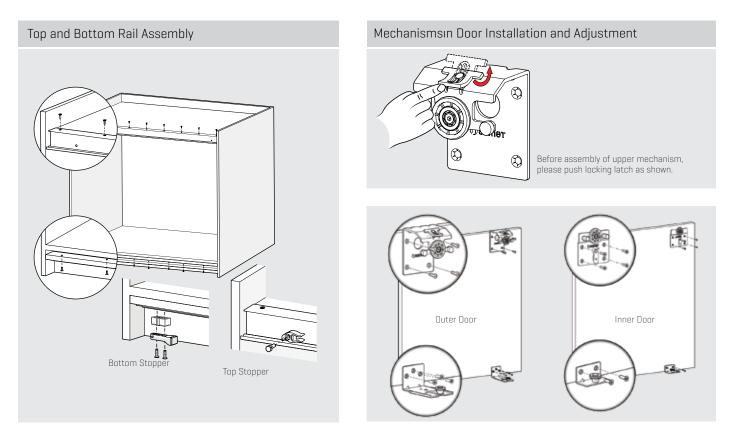
3000 mm

Top Stopper Assembly

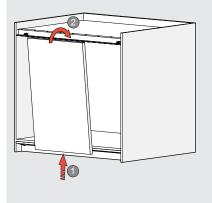


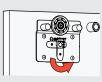
A= B-16 mm

Upper Mounted Sliding Door System

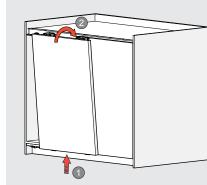


Assembly of Doors





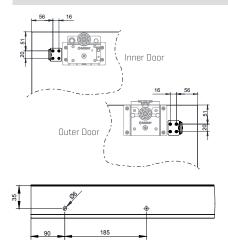
After inserting inner door,please rotate locking latch and fasten the door.Assembly the gauge plastic to pin which is inside of the mechanism

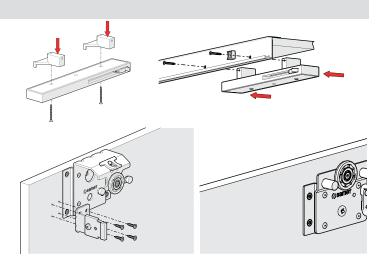




After inserting outer door please rotate locking latch and fasten the door.

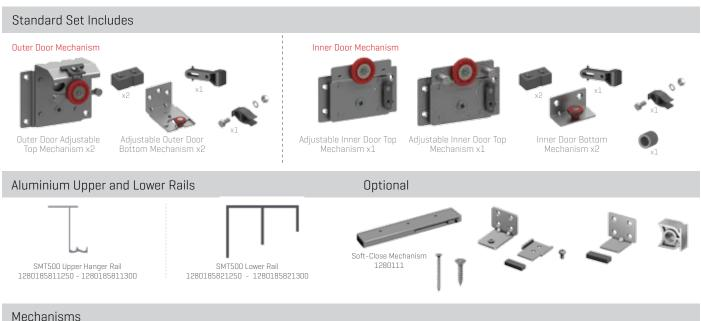
Soft-Close Mechanism Assembly





SMT 500 ADJUSTABLE

Upper Mounted Sliding Door System



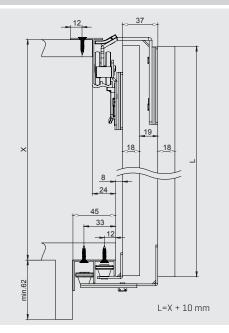
DESCRIPTION	CODE	UNIT				
SMT 500 Adjustable Upper Mounted Rear Door Mechanism	12800950	Set				
SMT 500 Adjustable Upper Mounted Front Door Mechanism	12800951	Set				
SMT 500 Airbrake Soft-Close Mechanism	1280111	Set				

Upper Rails		
DESCRIPTION	CODE	LENGTH
SMT500 Upper Hanger Rail	1280185811250	2500 mm
SMT500 Upper Hanger Rail	1280185811300	3000 mm

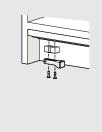
Lower Rails

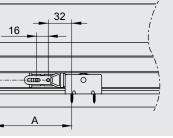
DESCRIPTION	CODE	LENGTH
SMT500 Lower Rail	1280185821250	2500 mm
SMT500 Lower Rail	1280185821300	3000 mm

Space Requirement in Cabinet

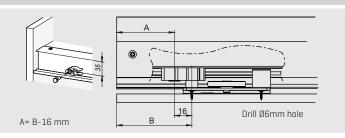


Bottom Stopper Assembly



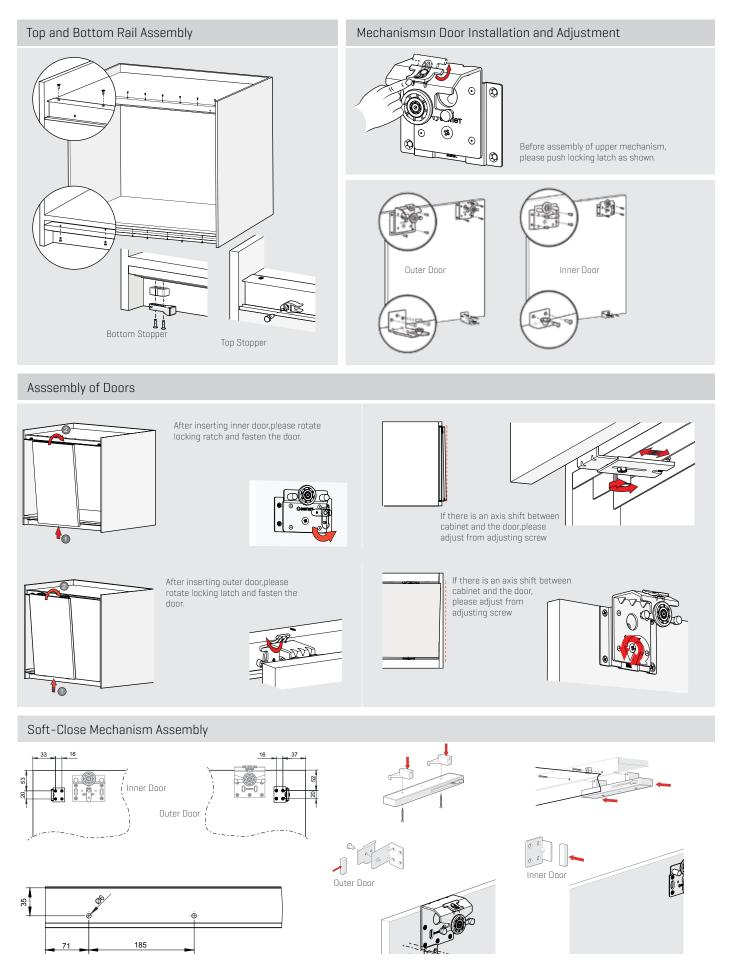


Top Stopper Assembly



SMT 500 ADJUSTABLE

Upper Mounted Sliding Door System







SMT 75T

Adjustable Tween Sliding Door Mechanism

- 75 kg carrying capacity
- Smoothly and silently running
- 8 mm upwards/downwards adjustability

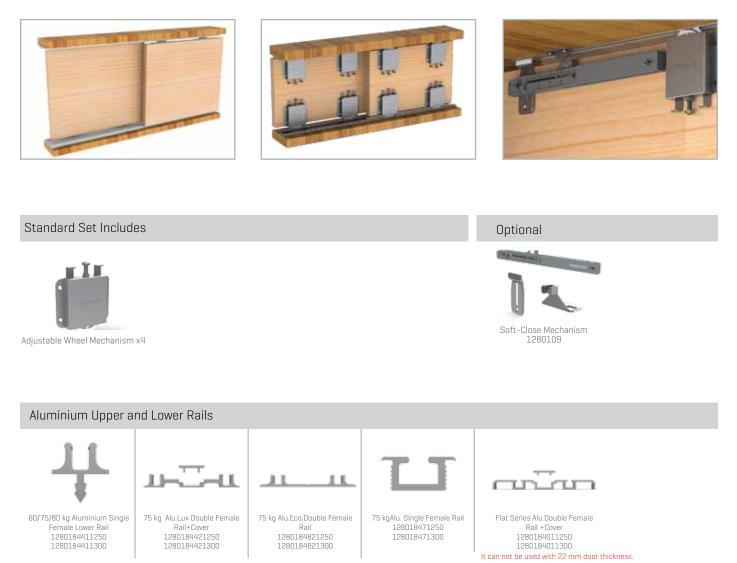
Packaging

- There are 24 sets in a package.
- There are 4 mechanisms in a set.
- Soft-close mechanism is not include in set.



SMT 75T ADJUSTABLE

Adjustable Tween Sliding Door Mechanism

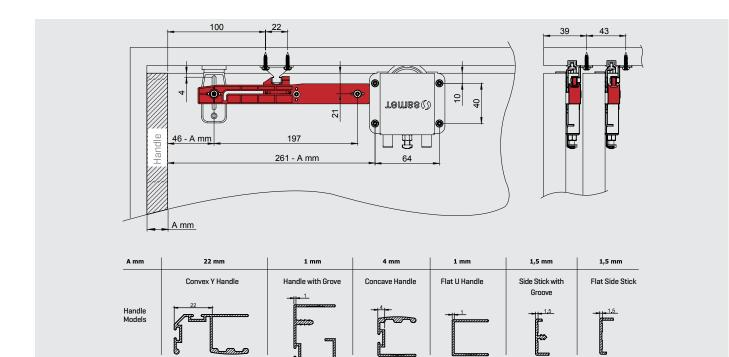


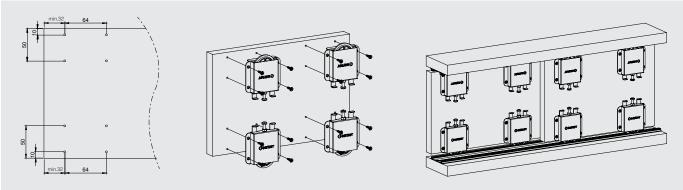
75 kg Adjustable Tween Sliding Door Mechanism

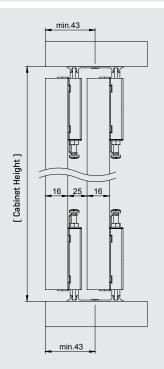
			1
DESCRIPTION	CODE	FOR ONE DOOR	PACKAGE
SMT 75 T Adjustable Tween Sliding Door Mechanism Mekanizması	12800975T	1 Set	1 Door Set/Carton-96 Door Set/Box
75 kg Soft-Close Mechanism	1280109	1 Set	1 Set/Carton-48 Set/Box

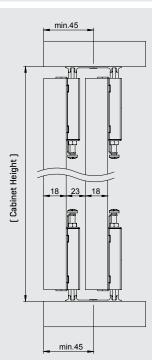
Lower / Upper Rails

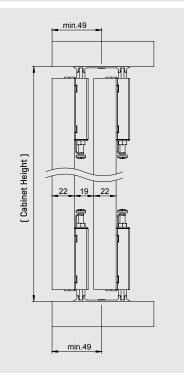
DESCRIPTION	CODE	LENGTH	PACKAGE
60, 75, 80 kg Aluminium Single Female Lower Rail	1280184411250	2,5 mt / Length	24 Pcs/Box
60, 75, 80 kg Aluminium Single Female Lower Rail	1280184411300	3 mt / Length	24 Pcs/Box
75 kgAlu.Lux Female Double Rail	1280184421250	2,5 mt / Length	12 Pcs/Box
75 kgAlu.Lux Female Double Rail	1280184421300	3 mt / Length	12 Pcs/Box
75 kg Alu.Eco Female Double Rail	1280184821250	2,5 mt / Length	12 Pcs/Box
75 kg Alu.Eco Female Double Rail	1280184821300	3 mt / Length	12 Pcs/Box
75 kg Aluminium Single Female Lower Rail	128018471250	2,5 mt / Length	48 Pcs/Box
75 kg Aluminium Single Female Lower Rail	128018471300	3 mt / Length	48 Pcs/Box
Flat Series Alu.Double Female Rail+Cover	1280184011250	2,5 mt / Length	12 Pcs/Box
Flat Series Alu.Double Female Rail+Cover	1280184011300	3 mt / Length	12 Pcs/Box











NOTE DIMENSIONS, SHOWN IN BRACKETS ARE VALID FOR "18 mm" AND "22 mm" DOOR THICKNESSES.



samet.com.tr

facebook.com/SametGroup
twitter.com/SametGroup
Iinkedin.com: Samet Kalıp ve Madeni Eşya San. ve Tic. A.Ş.